



SDMG0340L /LA /LC /LS

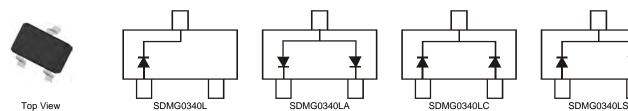
SURFACE MOUNT SCHOTTKY BARRIER DIODE

Features

- Low Forward Voltage Drop
- Fast Switching
- Ultra-Small Surface Mount Package
- PN Junction Guard Ring for Transient and ESD Protection
- Lead Free/RoHS Compliant (Note 3)
- "Green" Device (Note 4 and 5)

Mechanical Data

- Case: SOT-323
- Case Material: Molded Plastic, "Green" Molding Compound, Note 5. UL Flammability Classification Rating 94V-0
- Moisture Sensitivity: Level 1 per J-STD-020D
- Terminals: Solderable Per MIL-STD-202, Method 208
- Lead Free Plating (Matte Tin Finish annealed over Alloy 42 leadframe)
- Terminal Connections: See Diagram
- Marking Information: See Page 3
- Ordering Information: See Page 3
- Weight: 0.006 grams (approximate)



Maximum Ratings $@T_A = 25^{\circ}C$ unless otherwise specified

Characteristic	Symbol	Value	Unit
Peak Repetitive Reverse Voltage Working Peak Reverse Voltage DC Blocking Voltage	V _{RRM} V _{RWM} VR	40	V
RMS Reverse Voltage	V _{R(RMS)}	28	V
Forward Continuous Current (Note 1)	I _{FM}	30	mA
Non-Repetitive Peak Forward Surge Current @ t = 8.3ms	I _{FSM}	200	mA

Thermal Characteristics

Characteristic	Symbol	Value	Unit
Power Dissipation (Note 1)	PD	200	mW
Thermal Resistance Junction to Ambient Air (Note 1)	$R_{ heta JA}$	625	°C/W
Operating and Storage Temperature Range	TJ, TSTG	-40 to +125	°C

Electrical Characteristics @T_A = 25°C unless otherwise specified

Characteristic	Symbol	Min	Тур	Max	Unit	Test Condition
Reverse Breakdown Voltage (Note 2)	V _{(BR)R}	40		_	V	I _R = 10μA
Forward Voltage	VF	_	295	370	mV	I _F = 1.0mA
Leakage Current (Note 2)	IR	_	150	1000	nA	V _R = 10V
Total Capacitance	CT		2.0	_	рF	$V_{R} = 1V, f = 1.0MHz$

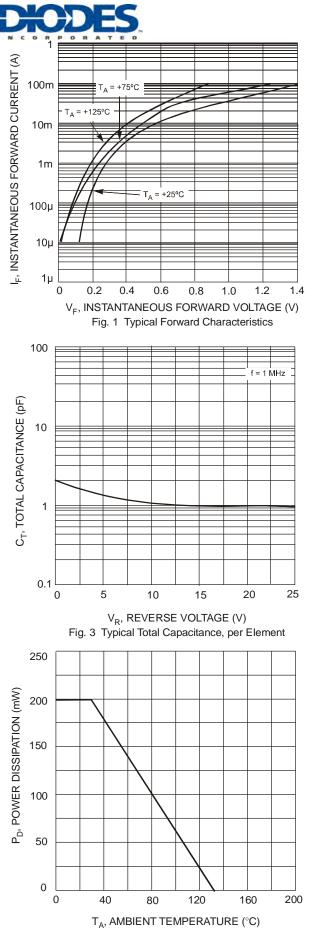
Notes: 1. Device mounted on FR-4 PCB, 1 inch x 0.85 inch x 0.062 inch; pad layout as shown on Diodes Inc. suggested pad layout document AP02001, which can be found on our website at http://www.diodes.com/datasheets/ap02001.pdf.

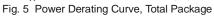
Short duration pulse test used to minimize self-heating effect.

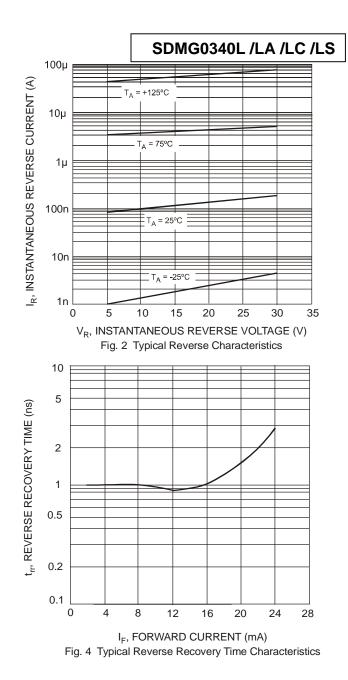
3. No purposefully added lead.

4. Diodes Inc.'s "Green" Policy can be found on our website at http://www.diodes.com/products/lead_free/index.php.

 Product manufactured with date code 0627 (week 27, 2006) and newer are built with Green Molding Compound. Product manufactured prior to date code 0627 are built with Non-Green Molding Compound and may contain Halogens or Sb2O3 Fire Retardants.







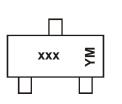


Ordering Information (Notes 5 & 6)

Device	Packaging	Shipping
SDMG0340L-7-F	SOT-323	3000/Tape & Reel
SDMG0340LA-7-F	SOT-323	3000/Tape & Reel
SDMG0340LC-7-F	SOT-323	3000/Tape & Reel
SDMG0340LS-7-F	SOT-323	3000/Tape & Reel

Notes: 6. For packaging details, go to our website at http://www.diodes.com/datasheets/ap02007.pdf.

Marking Information

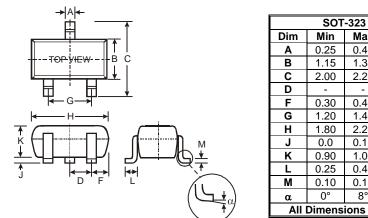


xxx = Product Type Marking Code KSM = SDMG0340L KSQ = SDMG0340LA KSP = SDMG0340LC KSN = SDMG0340LS YM = Date Code Marking Y = Year (ex: N = 2002) M = Month (ex: 9 = September)

Date Code Key

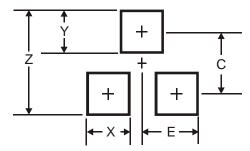
Year	2001	2002	2003	2004	2005	2006	2007	2008	2009	2010	2011	2012	2013	2014	2015
Code	М	Ν	Р	R	S	Т	U	V	W	Х	Y	Z	А	В	С
Month	Jan	Fe	b	Mar	Apr	May	Ju	n	Jul	Aug	Sep	Oc	t I	Nov	Dec
Code	1	2		3	4	5	6		7	8	9	0		Ν	D

Package Outline Dimensions



Dim	Min	Max	Тур			
Α	0.25	0.40	0.30			
В	1.15	1.35	1.30			
С	2.00	2.20	2.10			
D	-	-	0.65			
F	0.30	0.40	0.425			
G	1.20	1.40	1.30			
н	1.80	2.20	2.15			
J	0.0	0.10	0.05			
κ	K 0.90 1.00		1.00			
L	0.25	0.40	0.30			
М	0.10	0.18	0.11			
α	0°	8°	-			
All	All Dimensions in mm					

Suggested Pad Layout



Dimensions	Value (in mm)
Z	2.8
Х	0.7
Y	0.9
С	1.9
E	1.0



IMPORTANT NOTICE

Diodes Incorporated and its subsidiaries reserve the right to make modifications, enhancements, improvements, corrections or other changes without further notice to any product herein. Diodes Incorporated does not assume any liability arising out of the application or use of any product described herein; neither does it convey any license under its patent rights, nor the rights of others. The user of products in such applications shall assume all risks of such use and will agree to hold Diodes Incorporated and all the companies whose products are represented on our website, harmless against all damages.

LIFE SUPPORT

Diodes Incorporated products are not authorized for use as critical components in life support devices or systems without the expressed written approval of the President of Diodes Incorporated.

Mouser Electronics

Authorized Distributor

Click to View Pricing, Inventory, Delivery & Lifecycle Information:

Diodes Incorporated: SDMG0340LS-7-F SDMG0340LC-7-F SDMG0340LA-7-F SDMG0340L-7-F