

800 V, 17 A, 290 mΩ

Features

- Typ. R_{DS(on)} = 0.245 Ω
- Ultra Low Gate Charge (Typ. Q_g = 58 nC)
- Low E_{oss} (Typ. 5.6 uJ @ 400 V)
- Low Effective Output Capacitance (Typ. C_{oss(eff.)} = 240 pF)
- 100% Avalanche Tested
- RoHS Compliant
- · ESD Improved Capability

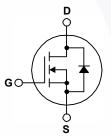
Applications

- AC-DC Power Supply
- LED Lighting

Description

SuperFET[®] II MOSFET is Fairchild Semiconductor's brand-new high voltage super-junction (SJ) MOSFET family that is utilizing charge balance technology for outstanding low on-resistance and lower gate charge performance. This technology is tailored to minimize conduction loss, provide superior switching performance, dv/dt rate and higher avalanche energy. Consequently, SuperFET II MOSFET is very suitable for the switching power applications such as PFC, server/telecom power, FPD TV power, ATX power and industrial power applications.





Absolute Maximum Ratings T_C = 25°C unless otherwise noted.

Symbol		Parameter			Unit	
V _{DSS}	Drain to Source Voltage		800	V		
V _{GSS}		- DC		±20	V	
	Gate to Source Voltage	- AC	(f >1 Hz)	±30	V	
ID	Drain Current	- Continuous (T _C = 25°C)		17*	٨	
		- Continuous (T _C = 100 ^o C)		10.8*	— A	
I _{DM}	Drain Current	- Pulsed (Note 1)		42*	Α	
E _{AS}	Single Pulsed Avalanche Energy (Note 2)			882	mJ	
I _{AR}	Avalanche Current	3.4	Α			
E _{AR}	Repetitive Avalanche Energy	2.12	mJ			
dv/dt	MOSFET dv/dt	100	V/ns			
	Peak Diode Recovery dv/dt (Note 3)				20	
P _D	Dower Dissinction	$(T_{\rm C} = 25^{\rm o}{\rm C})$		40	W	
	Power Dissipation	- Derate Above 25°C		0.32	W/ºC	
T _J , T _{STG}	Operating and Storage Temperature Range			-55 to +150	°C	
TL	Maximum Lead Temperature for Soldering, 1/8" from Case for 5 Seconds			300	°C	

Thermal Characteristics

Symbol	Parameter	FCPF290N80	Unit	
$R_{\theta JC}$	Thermal Resistance, Junction to Case, Max.	3.15	00044	
R_{\thetaJA}	Thermal Resistance, Junction to Ambient, Max.	62.5	− °C/W	

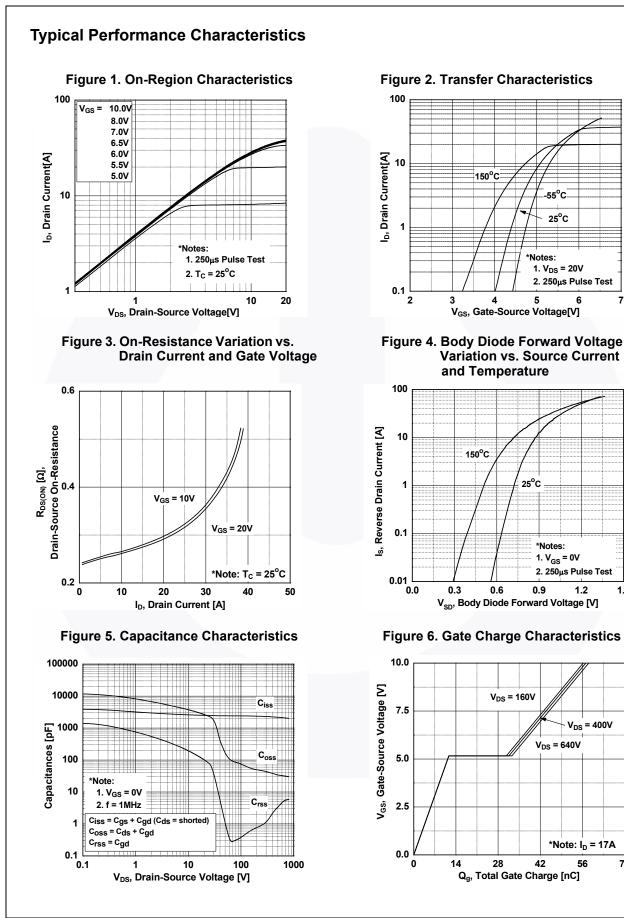
Т
C
Τ
Ŋ
Ő
<u> </u>
N80
g
÷
<u> </u>
Ż
b
¥
a
3
ann
el Supe
-
×.
Ψ.
Ť
П
H
3
=
N
Ö
MOSFET
Ξ.
щ
-

Part Nu	· · · · · · · · · · · · · · · · · · ·		Package	Packing Method	Reel Size	Э	Tape Width	n Qu	Quantity 50 units	
FCPF2			TO-220F	Tube	N/A		N/A	50		
Electrica	l Chara	icteristics T _C = 25%	C unless oth	erwise noted.						
Symbol	Parameter			Test Conditions			Тур.	Max.	Unit	
Off Charac	teristics									
BV _{DSS}				= 0 (1 - 1 m A T)	- 2500	800	-	-	V	
∆BV _{DSS}	Drain to Source Breakdown Voltage Breakdown Voltage Temperature Coefficient			$V_{GS} = 0 V, I_D = 1 mA, T_J = 25^{\circ}C$		000	-	-		
ΔDV _{DSS} / ΔT _{.1}			I _D =	I _D = 1 mA, Referenced to 25 ^o C			0.8	-	V/ºC	
		Zero Gate Voltage Drain Current		V_{DS} = 800 V, V_{GS} = 0 V V_{DS} = 640 V, T_{C} = 125°C		-	-	25	- μΑ	
DSS	Zero Gat					-	-	250		
I _{GSS}	Gate to Body Leakage Current		V _G	_S = ±20 V, V _{DS} = 0 V		-	-	±100	nA	
On Charac	teristics									
V _{GS(th)}	-	eshold Voltage	Vo	_S = V _{DS} , I _D = 1.7 mA		2.5	-	4.5	V	
R _{DS(on)}		ain to Source On Resistan	-	$V_{GS} = V_{DS}, I_D = 1.7 \text{ mA}$ $V_{GS} = 10 \text{ V}, I_D = 8.5 \text{ A}$			245	290	mΩ	
9FS		Transconductance	0	$_{\rm S}$ = 20 V, I _D = 8.5 A		-	20	-	S	
	_			3 , 0 , 1					-	
Dynamic C	haracte	ristics								
C _{iss}	Input Capacitance		V	V _{DS} = 100 V, V _{GS} = 0 V, f = 1 MHz		-	2410	3205	pF	
C _{oss}	Output C	utput Capacitance					75	100	pF	
C _{rss}	Reverse Transfer Capacitance		ľ				0.36	-	pF	
C _{oss}	Output Capacitance			V _{DS} = 480 V, V _{GS} = 0 V, f = 1 MHz		-	35	-	pF	
C _{oss(eff.)}	Effective Output Capacitance		VD	$V_{DS} = 0 V \text{ to } 480 V, V_{GS} = 0 V$		-	240	-	pF	
Q _{g(tot)}	Total Gat	e Charge at 10V	VD	_S = 640 V, I _D = 17 A,		-	58	75	nC	
Q _{gs}	Gate to S	Source Gate Charge	V _G	V _{GS} = 10 V (Note 4)		-	11	-	nC	
Q _{gd}	Gate to D	orain "Miller" Charge				-	22	-	nC	
ESR	Equivalent Series Resistance		f =	f = 1 MHz			0.75	-	Ω	
Switching	Charact	eristics								
t _{d(on)}		Delay Time				-	22	54	ns	
t _r	Turn-On Rise Time Turn-Off Delay Time Turn-Off Fall Time		VD	_D = 400 V, I _D = 17 A,		-	14	38	ns	
t _{d(off)}			V _G	V_{GS} = 10 V, R _g = 4.7 Ω (Note 4)		-	61	132	ns	
t _f						-	2.6	15	ns	
	ree Died	e Characteristics			. ,	6			1	
I _S	-	Continuous Drain to Sou	rce Diode F	orward Current			-	17	A	
I _{SM}	Maximum Pulsed Drain to Source Diode					-	-	42	A	
V _{SD}	Drain to Source Diode Forward Voltage			$V_{GS} = 0 V, I_{SD} = 17 A$		-	-	1.2	V	
t _{rr}		Recovery Time	0	_S = 0 V, I _{SD} = 17 A,		-	511	-	ns	
Q _{rr}		Recovery Charge		$dl_{F}/dt = 100 A/\mu s$		-	12	-	μC	
Notes: 1. Repetitive rating	: pulse-width lii	mited by maximum junction temper 25 Ω, starting TJ = 25°C.		nu - 100 rups		-	12	Ú	μ	

6

7

1.5

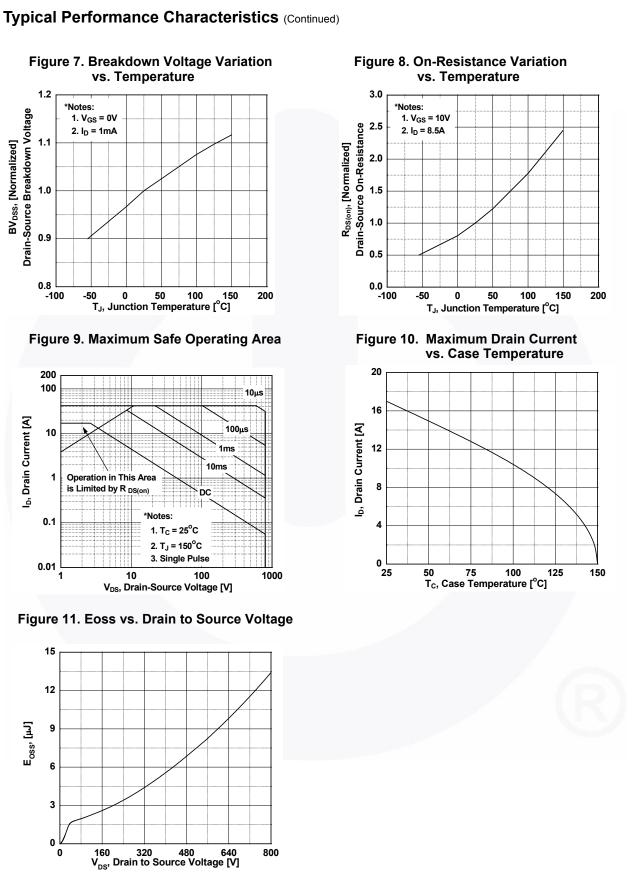


©2015 Fairchild Semiconductor Corporation FCPF290N80 Rev. 1.1

www.fairchildsemi.com

70

56



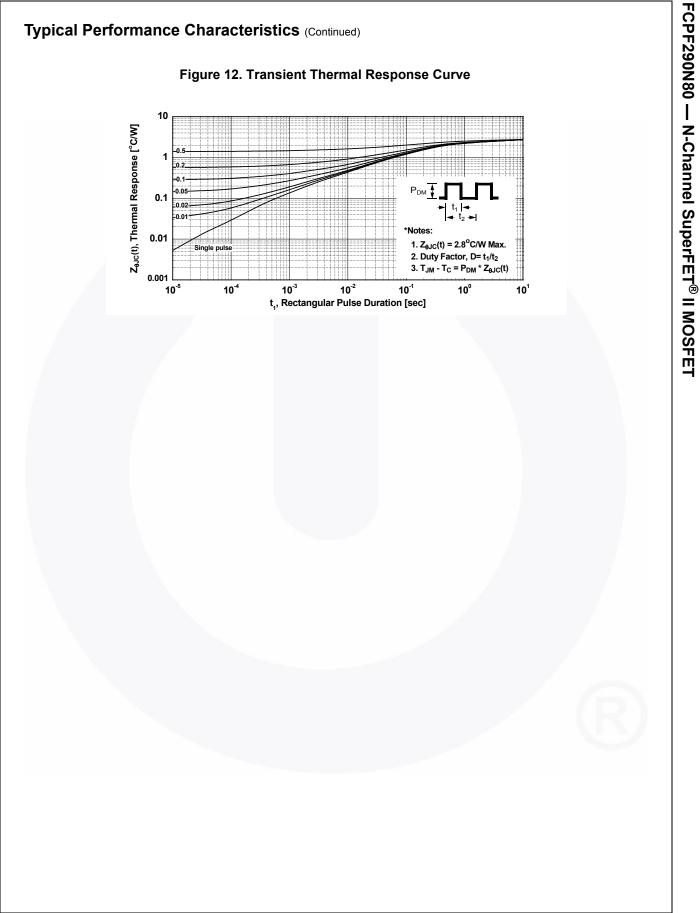
Drain-Source Breakdown Voltage

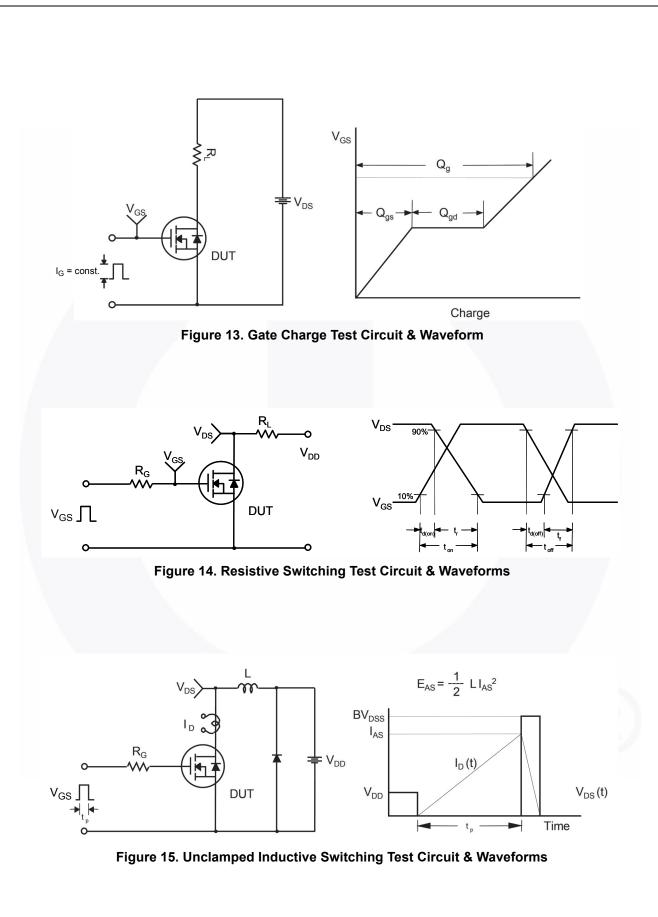
I_D, Drain Current [A]

E_{oss}, [µJ]

BV_{DSS}, [Normalized]

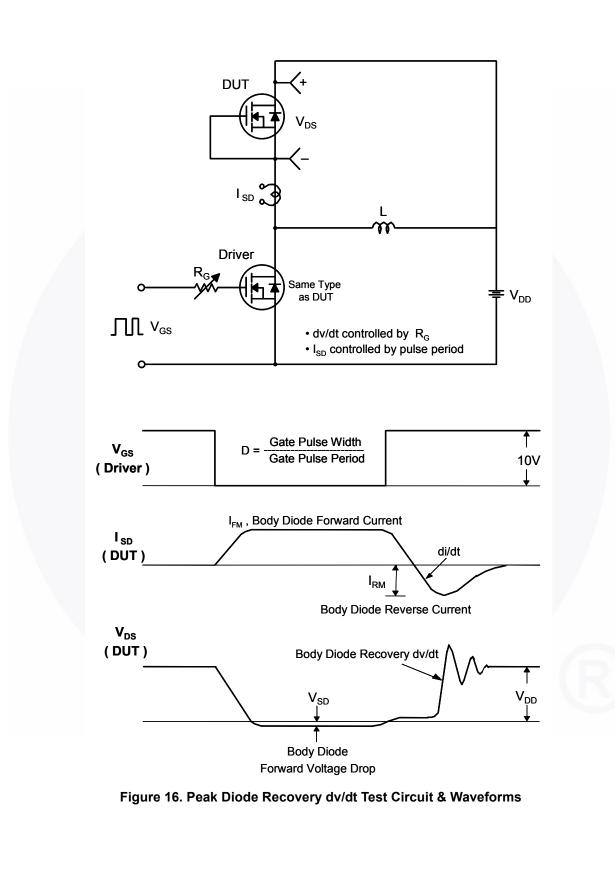
©2015 Fairchild Semiconductor Corporation FCPF290N80 Rev. 1.1

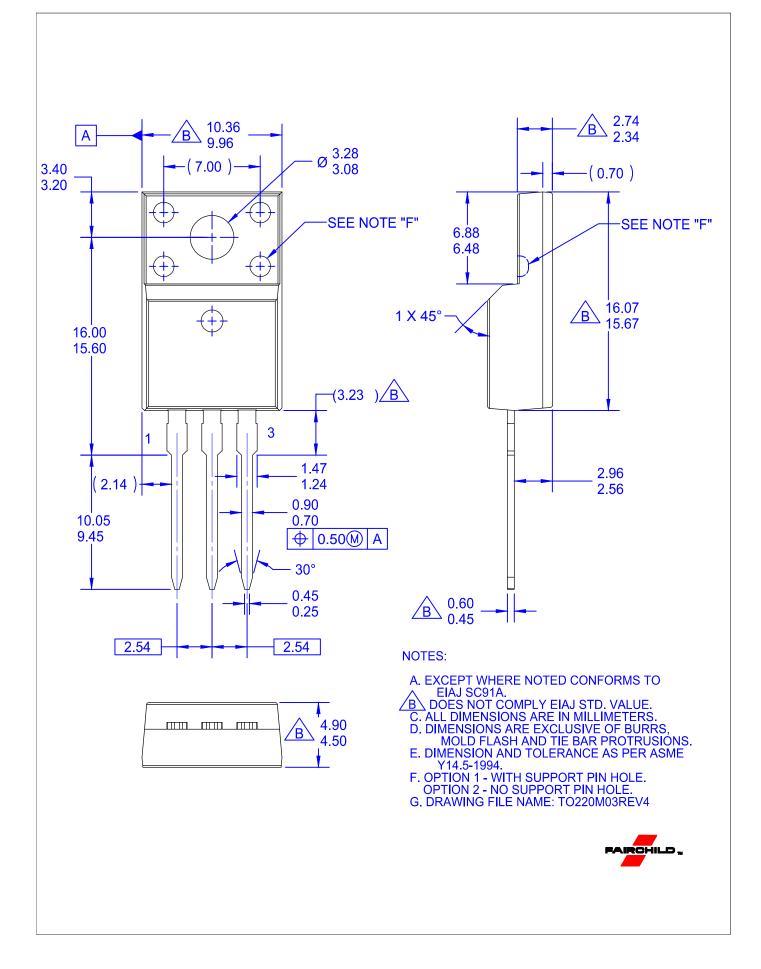




FCPF290N80 — N-Channel SuperFET[®] II MOSFET

FCPF290N80 — N-Channel SuperFET[®] II MOSFET







* Trademarks of System General Corporation, used under license by Fairchild Semiconductor.

DISCLAIMER

FAIRCHILD SEMICONDUCTOR RESERVES THE RIGHT TO MAKE CHANGES WITHOUT FURTHER NOTICE TO ANY PRODUCTS HEREIN TO IMPROVE RELIABILITY, FUNCTION, OR DESIGN. TO OBTAIN THE LATEST, MOST UP-TO-DATE DATASHEET AND PRODUCT INFORMATION, VISIT OUR WEBSITE AT <u>HTTP://WWW.FAIRCHILDSEMI.COM</u>, FAIRCHILD DOES NOT ASSUME ANY LIABILITY ARISING OUT OF THE APPLICATION OR USE OF ANY PRODUCT OR CIRCUIT DESCRIBED HEREIN; NEITHER DOES IT CONVEY ANY LICENSE UNDER ITS PATENT RIGHTS, NOR THE RIGHTS OF OTHERS. THESE SPECIFICATIONS DO NOT EXPAND THE TERMS OF FAIRCHILD'S WORLDWIDE TERMS AND CONDITIONS, SPECIFICALLY THE WARRANTY THEREIN, WHICH COVERS THESE PRODUCTS.

AUTHORIZED USE

Unless otherwise specified in this data sheet, this product is a standard commercial product and is not intended for use in applications that require extraordinary levels of quality and reliability. This product may not be used in the following applications, unless specifically approved in writing by a Fairchild officer: (1) automotive or other transportation, (2) military/aerospace, (3) any safety critical application – including life critical medical equipment – where the failure of the Fairchild product reasonably would be expected to result in personal injury, death or property damage. Customer's use of this product is subject to agreement of this Authorized Use policy. In the event of an unauthorized use of Fairchild's product, Fairchild accepts no liability in the event of product failure. In other respects, this product shall be subject to Fairchild's Worldwide Terms and Conditions of Sale, unless a separate agreement has been signed by both Parties.

ANTI-COUNTERFEITING POLICY

Fairchild Semiconductor Corporation's Anti-Counterfeiting Policy. Fairchild's Anti-Counterfeiting Policy is also stated on our external website, www.fairchildsemi.com, under Terms of Use

Counterfeiting of semiconductor parts is a growing problem in the industry. All manufacturers of semiconductor products are experiencing counterfeiting of their parts. Customers who inadvertently purchase counterfeit parts experience many problems such as loss of brand reputation, substandard performance, failed applications, and increased cost of production and manufacturing delays. Fairchild is taking strong measures to protect ourselves and our customers from the proliferation of counterfeit parts. Fairchild strongly encourages customers to purchase Fairchild parts either directly from Fairchild or from Authorized Fairchild Distributors who are listed by country on our web page cited above. Products customers buy either from Fairchild directly or from Authorized Fairchild Distributors are genuine parts, have full traceability, meet Fairchild's quality standards for handling and storage and provide access to Fairchild's full range of up-to-date technical and product information. Fairchild and our Authorized Distributors will stand behind all warranties and will appropriately address any warranty issues that may arise. Fairchild will not provide any warranty coverage or other assistance for parts bought from Unauthorized Sources. Fairchild is committed to combat this global problem and encourage our customers to do their part in stopping this practice by buying direct or from authorized distributors.

PRODUCT STATUS DEFINITIONS

Definition of Terms							
Datasheet Identification	Product Status	Definition					
Advance Information	Formative / In Design	Datasheet contains the design specifications for product development. Specifications may change in any manner without notice.					
Preliminary	First Production	Datasheet contains preliminary data; supplementary data will be published at a later date. Fairchild Semiconductor reserves the right to make changes at any time without notice to improve design.					
No Identification Needed	Full Production	Datasheet contains final specifications. Fairchild Semiconductor reserves the right to make changes at any time without notice to improve the design.					
Obsolete	Not In Production	Datasheet contains specifications on a product that is discontinued by Fairchild Semiconductor. The datasheet is for reference information only.					

Rev. 177

Mouser Electronics

Authorized Distributor

Click to View Pricing, Inventory, Delivery & Lifecycle Information:

Fairchild Semiconductor: FCPF290N80